



T E D







IN-TOUCH PATENTED TECHNOLOGY

12" VIDEO SCREEN

LED LIT CUP AREA

JUG FACILITY

COFFEE SHOP DRINK RANGE

I-DETECT GUARANTEED VEND SYSTEM

ENERGY SAVING MODE

QUICK CODE FACILITY

















Why Select Coffetek?

Coffetek has more than 30 years experience in the design and manufacture of beverage dispense systems. Our products have been successfully exported throughout Europe and as far afield as the Far East and Australasia. In the UK we have built an enviable reputation for equipment simplicity and reliability achieved through exploiting our experience in product design and innovation. Coffetek is a member of the Azkoyen Group of companies, with origins dating back to 1945 Azkoyen specialise in the design and manufacture of a complete range of merchandising systems. With this combined expertise & resource we are able to offer one of the most comprehensive refreshment solutions in the world.















Step Hot Beverage Machine

Combining stunning design and proven robust technology, the STEP free standing range from Coffetek is at the cutting edge of vending dispense systems.

Finished in smoked glass the angular design with patented In-Touch user interface is akin to many consumer electronic devices. The large icon buttons make drink selection simple and quick. A 12 inch video display provides user instructions, vend sequence and can be programmed to provide useful information such as nutritional content and calorific values.

Available in single fresh brew tea or Bean to cup \ freshbrew coffee & leaf tea the Step range provides a complete menu of coffee shop style drinks – anything from sophisticated continental coffee



blends to fresh leaf tea and indulgent hot chocolates, the in touch selection system allows you to fully customise your drink, altering the amount of sugar & milk to be added along with preparing the drink weaker or stronger – the choice is yours.



Once you have created a perfect beverage, the unique quick code function provides a selection number for rapid choice the next time you select a drink.

In-Touch User Interface

Incorporating patented technology the selection system on the Step range provides a simple icon driven user interface, making it simple to select the required drink - touch & go.





- Large open cup station enhances the user experience allowing full view of your drink being prepared
- Pin code facility the pin code facility allows you to enter a 3 digit code for a single free vend or to enable the jug fill facility for those all-important meetings
- I-Detect facility the I-Detect facility ensures that a cup dispenses every time or your money back! I-Detect also allows you to place your own cup which is automatically detected
- Payment solutions the Step beverage machine can be provided with a range of payment solutions including coins and cashless
- **TextAlert** simple system to allow real time reporting of machine issues, reducing downtime and improving customer service
- LED lit serving area LED lighting illuminates the serving area allowing you to see your drink being freshly prepared.









Step Environmental Benefits

The Step beverage machine incorporates the most advanced energy saving mode available, saving up to 30% in energy consumption.

Most systems rely on the machine having a specific time period set to enter a shutdown or economy mode. The Step has inbuilt learning technology which monitors usage and automatically alters the shutdown or economy mode time periods.

Energy Learn® Uses the selection system to detect usage

Energy I-Detect° An advanced movement sensor detects a user on approach to the machine



- First machine manufacturer to have machine independently tested to the EVA-EMP standard;
 - Consumes just 86 watt hours / hr
- 90% of the Step hot beverage machine is recyclable at the end of life
- LED Lighting option
- Paperless brewing system, no paper waste
- Cup sensor allows use of own cup reducing plastic and paper cup usage

Step Snack & Drinks Machines



Shown in Step black gloss

Palma H

Available in the four configurations detailed below the Palma H has a specification to suit all requirements.

Supplied in a dual zone format the Palma H is able to dispense cold drinks as well as a range of sandwich and food products*.

Palma B

Offering complete flexibility the Palma B can dispense chilled cans and bottles at the single press of a button.

A+ ENERGY RATED



LED LIGHTING



I-DETECT GUARANTEED VEND




INOX PRICING SYSTEM



GLO SHELF DIVIDERS



Palma H70ST



Palma H70DT




Palma H87ST



Palma H87DT



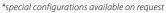
Palma B5



Dalma Bo

Paima B6								
0 .33 3 CANS	0 · 3 3 CANS	0 · 3 3 CANS	0 · 3 3 CANS	0 · 3 3 CANS	0 · 3 3 CANS			
Capacity	Capacity	Capacity	Capacity	Capacity	Capacity			
108 4 Deep	108 4Deep	108 4Deep	108	27 1 Deep	54 2 Deep			
4 Deep	4 Deep	4 Deep	4 Deep	1 Deep	2 Deep			

Bottle configurations also available





CONFIGURATIONS

GREEN CREDENTIALS

- A+ Energy rated
- LED low energy lighting
- Super insulation properties

Specification

Drink Selection	SFBT	Bean to Cup / Fresh Brew Coffee	Drink Selection	SFBT	Bean to Cup / Fresh Brew Coffee
Bean Coffee*			 Espresso≠	•	
Fresh brew coffee*		•	Cappuccino [≠]	•	• -
Instant Coffee*	•		Caffe Latte≠	•	•
Decaff * or Instant Coffee* or Sou	nb	- · · -	Caffe Mocha	•	
Decaff or Instant Coffee*	•		Hot Water	•	'
Leaf Tea*	•	• ,	Soup	•	
Hot Chocolate	•	•		=	
Chocomilk	•		— * Available with or without milk and sugar. ≠ Available with or without sugar.		

Dimensions								
Model	Step	Palma H70	Palma H87	Palma B5	Palma B6			
Height (mm)	1830	1830	1830	1830	1830			
Depth (mm)	710	865	875	620	882			
Width (mm)	700	723	888	725	889			
Weight (Kg)	120	270	340	227	340			
Electrical Specification								
Voltage	230Vac, 13A Single Phase	230Vac, 13A Single Phase	230Vac, 13A Single Phase	230Vac, 13A Single Phase	230Vac, 13A Single Phase			
Frequency	50Hz	50Hz	50Hz	50Hz	50Hz			
Water								
Pressure	min 170Kpa, (1.7 Bar) max, 830Kpa, (8.3 Bar)							
Supply	15mm mains supply from rising main terminating in stop cock							
Filtration	Industry standard - taste, odour & scale reduction**							
Capacity								
Cups	up to 550							
Selection\ Capacity		ST Snack 12\120 Confectionery 12\180 Total 24\300	ST Snack 12\120 Confectionery 24\360 Total 36\480	5 selections with maximum of 60	6 selections - 4 with maximum of 108 cans per selection or 54 bottles. 1 selection with 54 cans or 27 bottles. 1 selection with 27 cans only.			
		Snack 6\60 Confectionery 12\180 Can 6\30 Bottle 6\30 Total 30\300	DT Snack 8\80 Confectionery 16\240 Can 8\40 Bottle 8\40 Total 40\400	cans per selection or 30 bottles per selection				
Other								
Payment system MDB - industry standard cash & cashless systems, Euro ready. Coffetek recommend and supply the Coges range of payment solutions**								

^{**}Cost Option

Canister Capacities Canister Capacities										
	Instant Coffee		Fresh Coffee Coffee Bo		Beans Leaf Tea		Milk Powder			
	Capacity(g)	Cups	Capacity(g)	Cups	Capacity(g)	Cups	Capacity(g)	Cups	Capacity(g)	Cups
Step SFBT	1000	625					1800	720	2700	675
Step BTC	1000	625	1400	175	1400	175	1800	720	2700	675
	Milk Granules		Chocolate		Sugar		Soup			
	Capacity(g)	Cups	Capacity(g)	Cups	Capacity(g)	Cups	Capacity(g)	Cups		
Step SFBT	1300	325	2700	135	3500	583	2250	188		
Step BTC	1300	325	2700	135	3500	583	2250	188		





Coffetek recommend and





Coffetek, Unit 1 & 2, Portishead Business Park, Old Mill Road, Portishead, Bristol, BS20 7BX, England. Tel: +44 (0)870 224 5316 Fax: +44 (0)870 224 5317 E-mail: sales@coffetek.co.uk Web: www.coffetek.co.uk

Coffetek pursues a policy of continuing improvement in design and performance of its products. The right is therefore reserved to vary specifications without notice. Colour reproduction is as accurate as possible within the limitations of the printing process.



This equipment complies and is marked in accordance with the legislative requirements of the European Community.